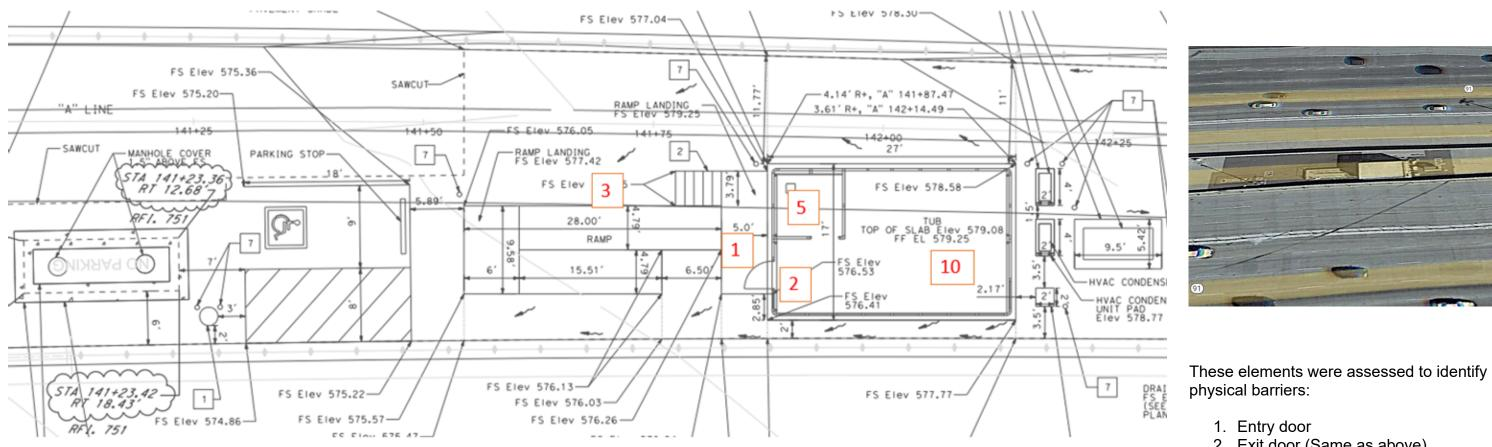
Address: Located in the median of State Route 91 freeway



**FLOOR PLAN OF TUB-2** 

Year Constructed: 2017 Applicable ADA Standards: DOT's ADA Standards (2006) and DOJ 2010 ADA Standards. Note: Criteria used to assess the elements were based on DOJ 2010 standards, DOT's ADA standards (2006).

## Evaluation Date: 07-19-2021

These elements were assessed to identify any

- 2. Exit door (Same as above)
- 3. Exterior Accessible route
- 4. Common Use Areas (not shown)
- 5. Restrooms
- 6. Break room (Not applicable)
- 7. Conference Room/Meeting room (Not applicable)
- 8. Fire Alarm (not shown)
- 9. Signage (not shown)
- 10. Employee Work Area

	Issues/ Barriers Identified	Recommendations	Comments/ ADA
<b>1.</b> i.	Entry Doors International Symbol of Accessibility (ISA) sign is missing at the accessible entry door.	Provide a tactile and visual sign containing raised characters and Braille	216.2 Designations. Interior and exterior signs identitivity with 703.1, 703.2, and 703.5.
ii.	<text></text>	lettering signs. Relocate apparatus to provide maneuvering clearances required for exiting the space and for entering the toilet room/ or provide automatic door openers	404.3.2 Maneuvering Clearance. Clearances at power 404.2.4. Clearances at automatic doors and gates with means of egress shall comply with 404.2.4. EXCEPTION: Where automatic doors and gates remicompliance with 404.2.4 shall not be required.
2.	Exit Doors		Single entry/exit door. See above.
3.	Exterior Accessible route		
i.	<text></text>	Provide compliant handrail extensions.	12 min   305   Juid   Juid   Figure 505.10.2   Top Handrail Extension at Stairs

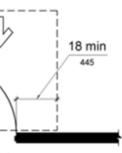
**RCTC ADA Self-Evaluation and Transition Plan - Attachment 6P** 11 April, 2022

## DA Requirements

ntifying permanent rooms and spaces shall comply

ower-assisted doors and gates shall comply with without standby power and serving an accessible

emain open in the power-off condition,



(a) ach, pull side

ual Swinging Doors and Gates

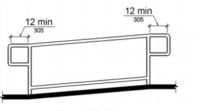
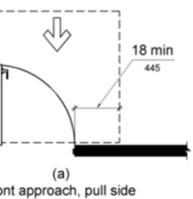


Figure 505.10.1 op and Bottom Handrail Extension at Ramps

	Issues/ Barriers Identified	Recommendations	Comments/ AD/
4.	Common Use Areas		
a.	Controls for lighting and thermostats etc.		No issues found
5.	Restrooms		
i.	International Symbol of Accessibility (ISA) sign is missing at the restroom.	Provide a tactile and visual sign containing raised characters and Braille lettering signs. The unisex toilet room is sized to accommodate accessibility requirements	216.2 Designations. Interior and exterior signs ide with 703.1, 703.2, and 703.5
ii.	Maneuvering clearance to the restroom door from inside is blocked by the storage unit	Relocate storage unit to provide at least 12 inches clearance on the latch side.	12 min 305 12 min 305 front approach, push side, door provided with both closer and latch Figure 404.2.4.1 Maneuvering Clearances at Man
6.	Break Room		Not applicable
	Conference Meeting Rooms		Not applicable
8.	Fire Alarm		No issues found
i.	Fire alarm devices shall be tested for compliance to ADA standard 702.1		It is assumed that permanently installed audible and building code requirements, and that maintenance a ensure safe and reliable operations of the system. ADA Standards require that the maximum allowable complying with section 4-3.2.1 of NFPA 72 (1999 ed at the minimum hearing distance from the audible ap
9.	Signage		
i.	Accessibility signage is not provided on the exit door.	Provide tactile sign containing raised characters and Braille lettering at designated exit doors	216.4.1 Exit Doors. Doors at exit passageways, exit tactile signs complying with 703.1, 703.2, and 703.5.

## DA Requirements

dentifying permanent rooms and spaces shall comply



anual Swinging Doors and Gates

and visible alarms comply with NFPA 72 and California e and testing are performed by trained persons to

ble sound level of audible notification appliances edition) shall have a sound level no more than 110 dB appliance.

xit discharge, and exit stairways shall be identified by 8.5.