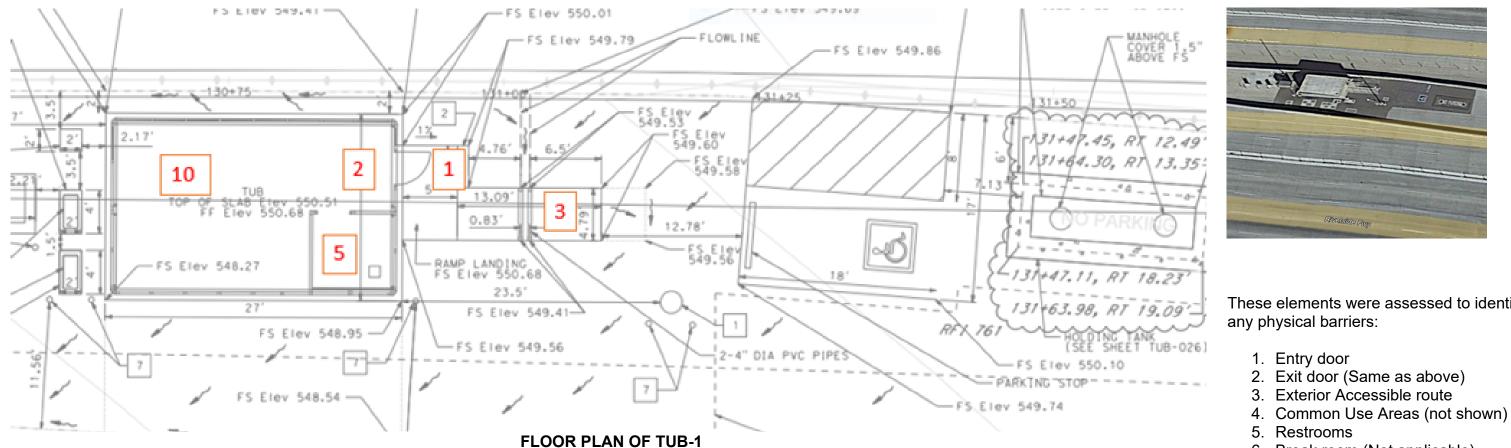
## **Evaluation of Physical Barriers – TUB-1**

## Address: Located in the median of State Route 91 freeway



Year Constructed: 2017 Applicable ADA Standards: DOT's ADA Standards (2006) and DOJ 2010 ADA Standards. Note: Criteria used to assess the elements were based on DOJ 2010 standards, DOT's ADA standards (2006).

## Evaluation Date: 07-19-2021

These elements were assessed to identify

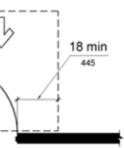
- 6. Break room (Not applicable)
- 7. Conference Room/Meeting room (Not applicable)
- 8. Fire Alarm (not shown)
- 9. Signage (not shown)
- 10. Employee Work Area

Issues/ Barriers Identified	Solutions	Comments/ ADA
1. Entry Doors		
<text></text>	<ul> <li>Relocate apparatus to provide maneuvering clearances required for exiting the space and for entering the toilet room. Or,</li> <li>Provide automatic push button that can allow the doors to remain open in the power-off condition. Or,</li> <li>A Personal Assistance Service (PAS) can be provided as a reasonable accommodation to enable an employee to perform the essential functions of their job.</li> </ul>	404.3.2 Maneuvering Clearance. Clearances at power 404.2.4. Clearances at automatic doors and gates with means of egress shall comply with 404.2.4. EXCEPTION: Where automatic doors and gates remi- compliance with 404.2.4 shall not be required.
2. Exit Doors		Single entry/exit door. See above.
3. Exterior Accessible route		
The bottom sloped extension of the handrail at exterior stairs is reduced to 10 inches due to the post, instead of being equal to tread depth	Compliant bottom rail extensions shall be provided	12       plus tread         305       depth min         12       305         12       305         12       305         12       305         12       305         12       305         12       305         12       305         12       305         12       305         12       305         12       305         depth min         View       X         view       X         Note: X = tread depth         FIGURE 11B-505.10.3         BOTTOM HANDRAIL EXTENSION AT STAIRS

## DA Requirements

ower-assisted doors and gates shall comply with without standby power and serving an accessible

emain open in the power-off condition,

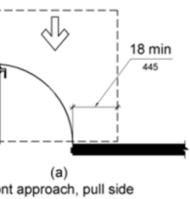


(a) bach, pull side

ual Swinging Doors and Gates

	Issues/ Barriers Identified	Solutions	Comments/ ADA
4.	Common Use Areas		
a.	Controls for lighting and thermostats etc.		No issues found
b.	Restrooms		
i.	Identification Signage is missing at the restroom.	Provide a tactile and visual sign containing raised characters and Braille lettering signs. The unisex toilet room is sized to accommodate accessibility requirements	216.2 Designations. Interior and exterior signs iden with 703.1, 703.2, and 703.5
ii.	Maneuvering clearance to the restroom door from inside is blocked by the storage unit	Relocate storage unit to provide at least 12 inches clearance on the latch side.	12 min       i         305       i         i       i
C.	Break Room		Not applicable
-	Conference Meeting Rooms		Not applicable
	Fire Alarm		No issues found
	Fire alarm devices shall be tested for compliance to ADA standard 702.1		It is assumed that permanently installed audible and building code requirements, and that maintenance a ensure safe and reliable operations of the system. ADA Standards require that the maximum allowable complying with section 4-3.2.1 of NFPA 72 (1999 ed at the minimum hearing distance from the audible ap
f.	Signage		
	Accessibility signage is not provided on the exit door.	Provide tactile sign containing raised characters and Braille lettering at designated exit doors	216.4.1 Exit Doors. Doors at exit passageways, exit tactile signs complying with 703.1, 703.2, and 703.5.
g.	Employee Work Areas		No issues found

dentifying permanent rooms and spaces shall comply



anual Swinging Doors and Gates

nd visible alarms comply with NFPA 72 and California e and testing are performed by trained persons to

le sound level of audible notification appliances edition) shall have a sound level no more than 110 dB appliance.

kit discharge, and exit stairways shall be identified by .5.